# One Touch Kitchen Roll Dispenser

H108 v01: 13/07/20





## **Dimensions** H30cm Dia 15cm

# Composition

Steel

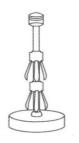
- Only one hand is needed to tear it off
- SUCTION PADS TO BOTTOM GREAT A STRONG GRIP
- RATCHET PRONGS IN CENTRE HOLD ROLL IN PLACE TO GIVE EXTRA STABLILTY

### **ASSEMBLY INSTRUCTIONS / INSTRUCTIONS FOR USE:**

Unpack the components carefully. Please check all parts have been removed from the packaging.

#### **Parts**


This product is assembled.





Remove the upper cover, put the paper tube in and replace the top cover.






Use 4 suction cups to secure the base onto the required work surface. Press firmly.

# One Touch Kitchen Roll Dispenser H108 Instructions for Use

Please read and retain these instructions for future reference

v001: 13/07/20



Tear off sheets from the bottom up and give it a quick pull.

#### **CARE AND CLEANING INSTRUCTIONS:**

- Do NOT immerse in water.
- Do NOT use abrasive cleaners or sharp utensils to clean.
- Wipe with a clean dry cloth.

#### **DISPOSAL**

- Coopers of Stortford use recyclable or recycled packaging where possible.
- Please dispose of all packaging, paper, cartons, packaging in accordance with your local recycling regulations.
- Plastics, polybags this is made from the following recyclable plastic.

Code & Symbol	25\ PP
Type of Plastic	Polypropylene
Commonly used for	Microwaveable food containers, yoghurt pots, butter tubs, disposable plates and cups
Notes	Commonly recycled and collected from household recycling bins (packaging tape itself not recyclable but does not interfere with cardboard)

At the end of the product's lifespan please check with your local council authorised household waste recycling centre for disposal.



